



## 19" Einschubfach 2U

# 19" Cantilever Shelf 2U

#### **Technical Features**

19" Cantilever shelf 2U, front screw fixing, 483x88x254 mm

Material: 1,2 mm Steel

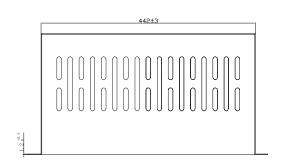
Maximum static load: 25 kg

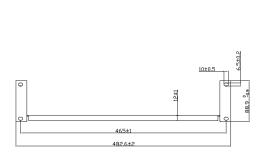
Finish: Electrostatic powder paint

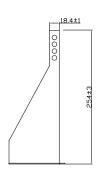
Fixing material included

Art No.	Height U	Depth (D) mm	Width (W) mm	Inner (W) mm	Weight kg	Color	EAN Code
SF2C35B	2U	254	483	443	1,58	RAL9005 Black	4052792026528
SF2C35G	2U	254	483	443	1,58	RAL703 Light Grey	4052792026535

### **Technical Drawings**









www.2direct.de



### **Package Contents**

19" Cantilever Shelf x 1

Fixing Material (M6\*15 Cross Screw/Black Washer/M6 Cage Nut) x 1 set

Packaging Information				
Packing Dimension	530x130x430 mm			
Packing Weight	1,3 kg			
Carton Dimension	680x545x295 mm (SF2C35G), 690x550x305 mm (SF2C35B)			
Carton Q'ty	5 pcs			
Carton Weight	6,56 kg			

\*All trade names referenced are the registered trademarks of their respective owners.